VOLLEYBALL CANADA SCORER'S PRESENTATION

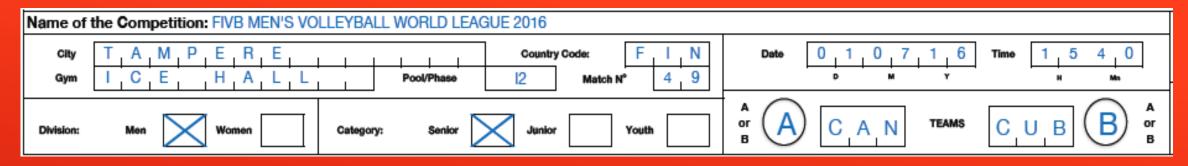
HOW TO CHECK THE SCORESHEET

June 2017

Version 4.2

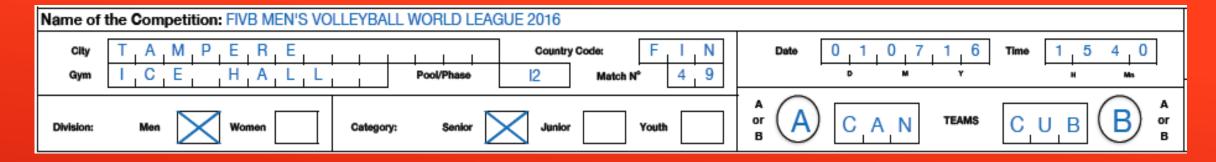
- ► This updated version of the Volleyball Canada Scorer's Presentation:
 - ▶ is designed specifically as a summary document
 - ▶ is a template for all Referees specifically focusing on how to check the scoresheet at the conclusion of a match.
- For complete instructions regarding the full and proper recording formats of a scoresheet, please refer to version 3.4

PRESENTATION INFORMATION



- ► The top left of the scoresheet contains all of the required information that is specific to the match being played
- ▶ This section should be completed in its entirety prior to the start of the match.
- ▶ In total, there are 12 pieces of information specific to the match details

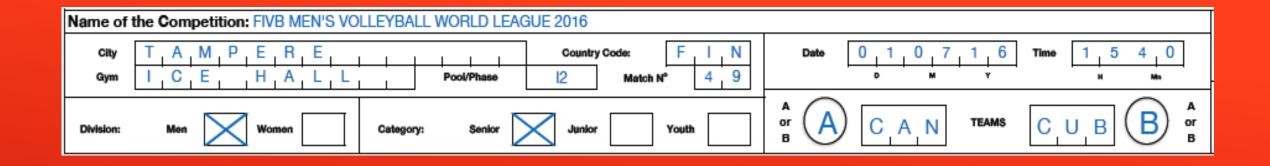
MATCH DETAILS



- 1. Name of the Competition
- 2. City
- 3. County Code
- 4. Hall (Gym)
- 5. Pool Phase
- 6. Match Number

- 7. Division
- 8. Category
- 9. Date
- 10. Time
- 11. Teams
- 12. Team Designations

MATCH DETAILS



Checking the information prior to the start of the match will eliminate the need to repeat the process at the conclusion of the match

COMPLETED MATCH DETAILS



The bottom right component of the scoresheet contains all of the specific data pertaining to the teams

If completed accurately, the participating players will be listed numerically by first initial and last name with the Team Captains number being circled

A	or C A N	TEA	MS		CUB	or B				
Ν°	NAME OF THE PLAYER		N°		NAME OF T	HE PLAYER				
1	A. PLAYER		2		B. PLAYER					
2	B. PLAYER		3		C. PLAYER					
3	C. PLAYER		4		D. PLAYER					
4	D. PLAYER		5		E. PLAYER					
5	E. PLAYER		7		G. PLAYER					
6	F. PLAYER		8		H. PLAYER					
8	H. PLAYER		9		I. PLAYER					
10	J. PLAYER		12	!	L. PLAYER					
11	K. PLAYER		14		N. PLAYER					
(15)	O. PLAYER		15	i	O. PLAYER					
17	Q. PLAYER		16	,	P. PLAYER					
19	S. PLAYER		21		U. PLAYER					
20	T. PLAYER									
21	U. PLAYER									
	LIBER	IO PL	AYER	R ("	'L')					
	TEA	AM LI	EADE	RS	5					
H. CC	ACH	(•	Н	. COACH					
A. CO	ACH	A	C ¹	A	COACH					
A2. C	OACH	A	9,	A	2. COACH					
T. RA	INER	1	٦	T.	RAINER					
		Me	ed.							
	SIGNATURES									
Team Cap	tain		Team (Сар	tain					
	Team Captain A				Team Captai	n B				
Coach			Coach							
	Coach A				Coach B					

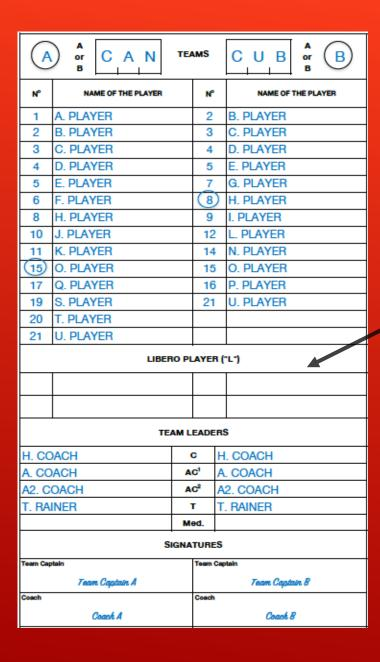
The team leaders will be listed in accordance with their corresponding role or designation

C - Coach

T – Team Therapist

AC1 – Assistant Coach 1 M – Medical Doctor

AC2 – Assistant Coach 2



For all Volleyball Canada competitions, teams are permitted to re-designate a new Libero for each set. Therefore, the lines for the Libero player(s) on the score sheet are to remain blank

The completed team lists will be accompanied by a signature of verification from the Team Captain and Coach



Checking the team list prior to starting the match is imperative:

- To ensure that the verifying signatures are established
- To eliminate the need to repeat the process at the conclusion of the match

	APPROVAL										
REFEREES	NAME		COUNTRY	SIGNATURE							
1ST	FIRST REFEREE		ITA								
2ND	SECOND REFEREE		RUS								
SCORER	SCORER		FIN								
ASSISTANT SCORER	ASSISTANT SCORER		FIN								
LINE JUDGE 1	1	LINE JUDGES	2 LINE JUDGE	2							
LINE JUDGE 3	3	LINE JODGES	4 LINE JUDGE	4							
	A	TEAM CAPTAINS	В								

The bottom centre component of the scoresheet contains all of the specific data pertaining to the nominated referees for the match

If completed accurately, the full first and last name of the nominated referees and their respective country code will be listed in accordance with their corresponding role or designation

APPROVAL SECTION: PRE-MATCH

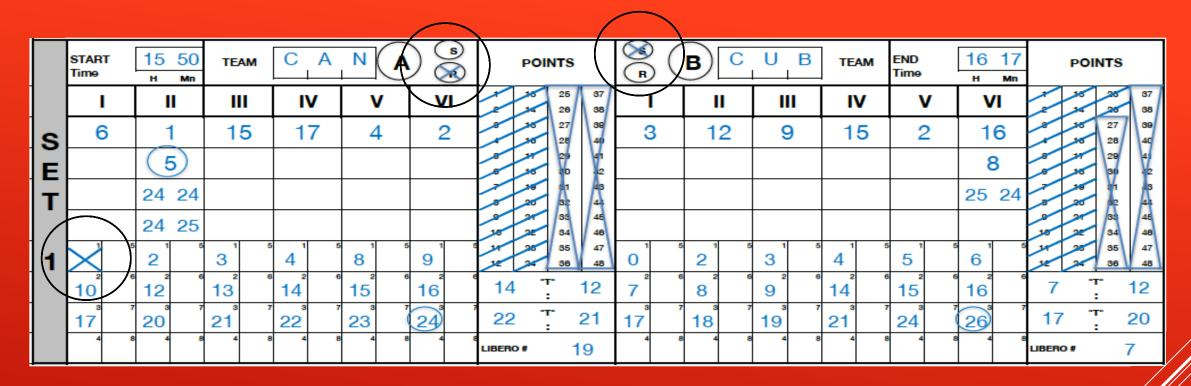
	APPROVAL										
REFEREES	NAME		COUNTRY	SIGNATURE							
1ST	FIRST REFEREE		ITA								
2ND	SECOND REFEREE		RUS								
SCORER	SCORER		FIN								
ASSISTANT SCORER	ASSISTANT SCORER		FIN								
LINE JUDGE 1	1	LINE JUDGES	2 LINE JUDG	E2							
LINE JUDGE 3	3	LINE JODGES	4 LINE JUDG	E 4							
	A	TEAM CAPTAINS	В								

The space for signatures will remain blank until the end of the match

APPROVAL SECTION: PRE-MATCH

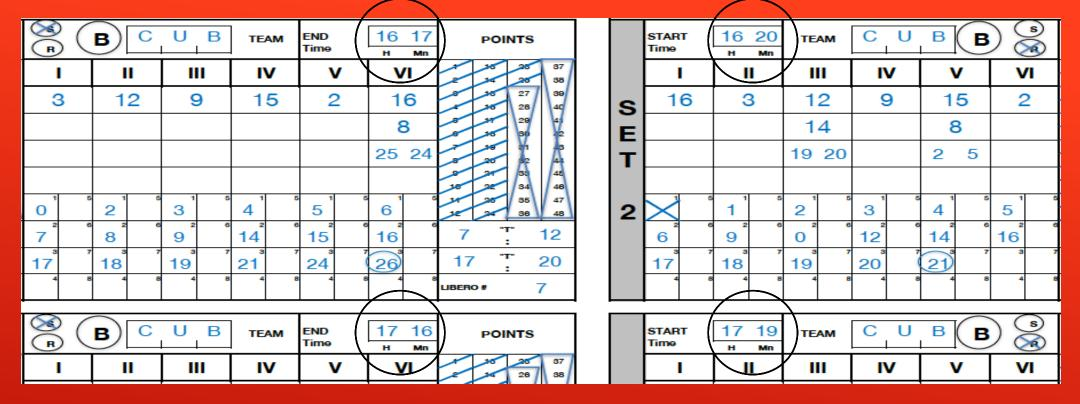
- When checking the data of each set, it is important to review the following:
 - ► The team to serve first in each set is marked as well as the team to receive serve in each set
 - ▶ The continuity (timing) of sets is accurate
 - Accurate recording of the substitution pairings
 - ▶ If every unearned point in the Points column is eliminated
 - ▶ If the last point earned by a team in each set is circled

RECORDING SET DATA



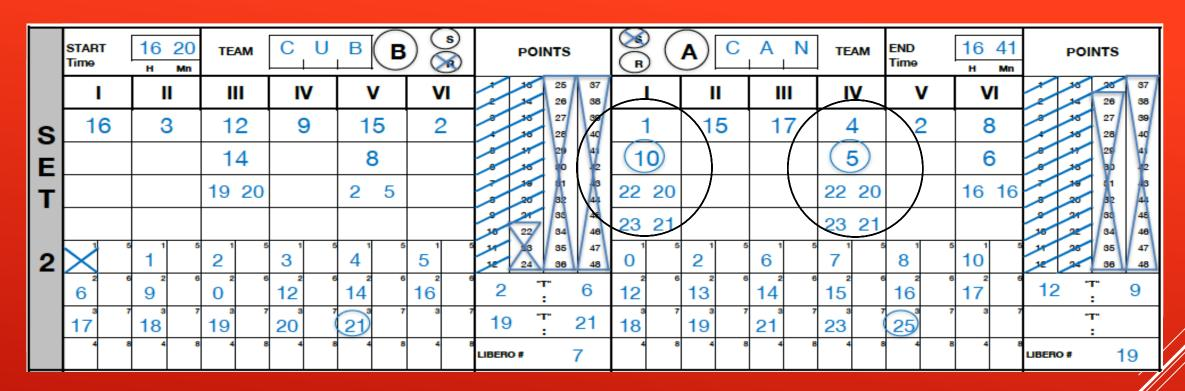
Mark the respective "S" for serving and "R" for receiving with an X

The team receiving is also to have marked the first exit score box with an X



There should be precisely 3 minutes between every start of the set and end of the previous set Exceptions:

at the request of the organizer to extend the interval between sets 2 and 3 (up to 10 minutes) in the event an interval is lengthened due to any interference



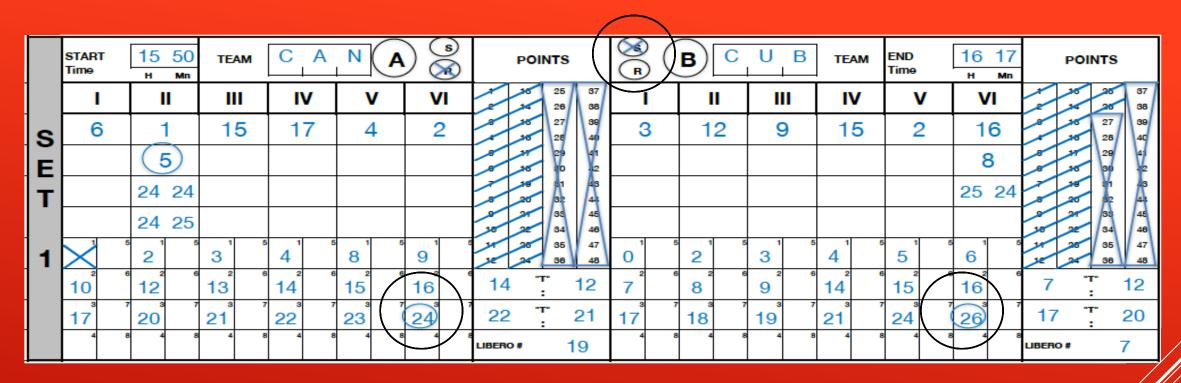
Completed substitution pairings must show the substitute player as no longer eligible to enter the set by circling his/her number

	START Time	15 50 H Mn	TEAM	СА	NA	(S) (S)	POII	NTS	⊗ (ВС	U B	TEAM	END Time	16 17	POINTS	
		П	Ш	IV	٧	VI	10	25 87 26 88	- 1	Ш	III	IV	V	VI	20 28	87 98
s	6	1	15	17	4	2	18	27 39 28 40	3	12	9	15	2	16	36 27 36 28	39 40
E		(5)					9 18	29 41						8	29/30/30	41
ΠŦ		24 24					8 20	31 43 32 44						25 24	20 %	44 44
		24 25				\	10 20	35 45 34 46						\	38 34 34	45 46
1	\times	2 1 5	3	4	8	9	10 20	35 47 36 48	0 0	2 5	3	4	5	6	20 35 36 36	48
	10	12	13	14	15	16	14	12	7	8	9	14	15	16	7 :	12
	17	20	21 7	22	23	24	22	21	17	18	19	21	24	26) 7	17 T	20
	4	8 4 8	4 8	4 8	4 8		LIBERO #	19	4 8	8 4 8	4 8	4 8	4 5		LIBERO #	7

The last point scored by each team must be reflected as an exit score and circled.

The points gained must be crossed off

The unused points must be eliminated with an hourglass shape



If the serving team won the set, then the teams will always finish the set in the same position

If the receiving team won the set, then it will always finish the set one (1) rotation ahead of the serving team

- When confirming sanction data for the match, it is important to review the following:
 - Accuracy in the recording of Improper Requests
 - Accuracy in the usage of the warning column
 - Accuracy in the recording of the penalties and the corresponding result

RECORDING SANCTION DATA

				IN	PROP	ER RE	QUE	ST
	SANG	CTIONS		TEAN	4 (X)		TEAN	1 (B)
W	P Provide)	E (Republica)	D (Depail	(A) (B)	SET		SCOR	
	С			В	4	0	:	4
Α				Α	4	14	:	10
D				Α	5	4	:	3
							:	
							:	
							:	
							:	
							:	
				_			:	
				_			:	_
							:	
							:	

To record sanctions: Put the corresponding abbreviation (N° for player, C = Coach, AC¹ or AC² = Assistant Coaches, T = Trainer, M = Medical) or D for Delay sanctions in the appropriate column and indicate the team, the set and the score at the moment of the sanction.

RECORDING SANCTION DATA

At the direction of the second referee, the Scorer will record any Improper Requests

Recording an Improper Request is simply marking the team designation with an "X"

				IIV	IPROP	ER RI	EQUES	Т
	SANG	CTIONS		TEAN	1 (X)	:	TEAM	B
W	P	E (Republica)	D (Depai)	(В)	SET		SCORE	
	С			В	4	0	:	4
Α				Α	4	14	:	10
D	/			Α	5	4	:	3
							:	
							:	
							:	
							:	
							:	
							:	
					_		:	
					_		:	
							:	

To record sanctions: Put the corresponding abbreviation (N° for player, C = Coach, AC¹ or AC² = Assistant Coaches, T = Trainer, M = Medical) or D for Delay sanctions in the appropriate column and indicate the team, the set and the score at the moment of the sanction.

RECORDING SANCTION DATA

In the Warning column of the sanctions box:

For delay sanction: there can only be one "D" recorded per team

For misconduct: there can only be one number/letter recorded per team

SANCTIONS			IMPROPER REQUEST					POI	INTS	⊗ (A C	Α Ι	ТЕАМ	END Time		
				TEAM	<u>" 🕓 </u>	:	TEAM (E	<u> </u>	36	25 37 26 38	1	Ш	III	IV	V	\int
W	P	E (Republica)	D (Dayus)	(8)	SET		SCORE		8 8	27 39 28 40	11	1	2	17	5	
	С			В	4	0	: 4		8 17	30 4						
Α				Α	4	14	10)	19	11 43 32 44						
D				Α	5	4	: 3		30 22	33 45 34 48						_
							:		23	35 47	61	5 1	s 1	10	12	5
							:		24	38 48	10	0 2	0 2	4 2	6 2	6
							:		0	3	14	16	17	18	19	_

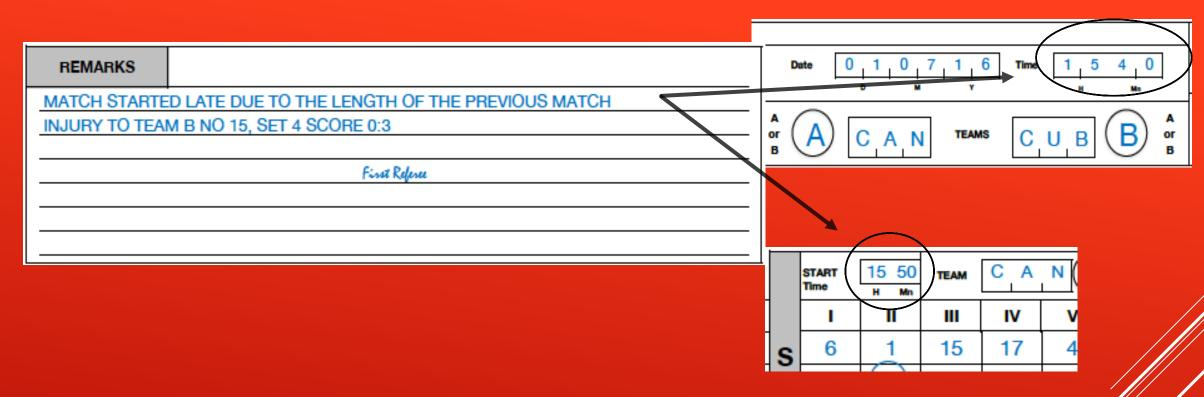
If a penalty is issued, it must be verified that every awarded point in the POINTS column is circled

The awarded penalty point for the opponent is always one higher than the score notated in the sanctions box

RECORDING SANCTION DATA

- ▶ The Remarks Box is used for any information that pertains to the match that does not fit into the regular recording process.
- The Remarks Box is used by the captain(s) to record an official protest on the score sheet at the end of the match
- ► The first referee is responsible for verifying every detail notated and will either initial or sign the Remarks Box at the conclusion of the match

REMARKS BOX



All comments notated in the remarks box that include a player number must conform with the team list

REMARKS BOX

- ▶ The contents of the Results Box provide a summary of every set played
- ▶ When verifying the data in the Results Box, the referees must:
 - Compare the recorded numbers with the numbers in the corresponding sets
 - ► Time outs (T)
 - Substitutions (S)
 - ► Points (P)
 - Duration
 - Verify the correct addition to reflect total match data
 - ► Compare the recorded match starting and ending times and calculate the entire match duration (including intervals)
 - Verify the accuracy of the recorded winner and the set score

RESULTS BOX

				RE	SULT	s				
TEA	м	С	A N	A	B)	C	J B	т	EAM
"T"	S	W	Powers	SET	(DURATI	CHQ	P. Committee	W	s	"T"
2	2	0	24	1 (27)	26	1	1	2
1	5	-1-	25	2 (21)	21	-0	2	2
2	3	0	19	3 (25)	25	1	1	1
0	1	1	25	4 (23)	16	0	5	2
1	2	1	15	5 (17)	13	0	2	2
6	13	3	108	†OTA	113	mn)	101	2	11	9
	MATCH STA	ЯТІНО ТІМЕ		MATO	H ENDING TIN			TOTAL MATO	H DURATION	'
15	h	50	mn	18	h	mn	2	h	12	mn
WINN	IER			С	Α	N		3	:	2

	START Time	15 50 H Mn	TEAM	CA	NA	(S) (M)	POINTS		⊗ (B	U B	TEAM	END Time	16 17 H Mn	POINTS	
	- 1	Ш	Ш	IV	V	VI		87 88	1	Ш	III	IV	V	VI	96 26 26 26	87 88
s	6	1	15	17	4	2	8 18 27 18 28	38 40	3	12	9	15	2	16	8 18 27 18 28	39 40
E		5)					8 19 29	41 .12						8	8 18 29	4:1
T		24 24					7 18 11 8 20 31	43 44						25 24	8 20 12	43 41
		24 25						45 46							9 24 38 18 22 34	45 46
1	\times 5	2	3	4	8	9		47 48	0	2	3	4	5 1	6	26 35 12 24 36	47 48
	10	12	13	14	15	16	14 🔭 12	2	7	8	9	14	15	16	7 "" .	12
	17 7	20	21 7	22	23	24	22 T 2	1	17	18	19	21	24	26	17 🔭 2	20
	4 8	4 8	4 8	4 1	3 4 8	4	LIBERO# 19		4	8 4	8 4	8 4	8 4	8 4	LIBERO# /	7

RESULTS BOX – DATA VERIFICATION

	APPROVAL											
REFEREES	NAME				COUNTRY	SIGNATURE						
1ST	FIRST REFEREE				ITA	First Referee						
2ND	SECOND REFEREE				RUS	Second Referee						
SCORER	SCORER				FIN	Scores						
ASSISTANT SCORER	ASSISTANT SCORER				FIN	Assistant Scores						
LINE JUDGE 1	l .	1	LINE JUDGES	2	LINE JUDGE	2						
LINE JUDGE 3	3	3	LINE JUDGES	4	LINE JUDGE	4						
	Team Captain A	A	TEAM CAPTAINS	(B)		Team Captain B						

Following the verification of data recorded in the Results Box, the corresponding signatures will be recorded as follows:

1. Assistant Scorer

2. Scorer

3. Team Captains

4. Second Referee 5. First Referee

APPROVAL SECTION: POST-MATCH

	APPROVAL											
REFEREES	NAME				COUNTRY	SIGNATURE						
1ST	FIRST REFEREE				ITA	First Referee						
2ND	SECOND REFEREE				RUS	Second Referee						
SCORER	SCORER				FIN	Scores						
ASSISTANT SCORER	ASSISTANT SCORER				FIN	Assistant Scores						
LINE JUDGE 1	l .	1	LINE JUDGES	2	LINE JUDGE	2						
LINE JUDGE 3	3	3	LINE JUDGES	4	LINE JUDGE	4						
	Team Captain A	A	TEAM CAPTAINS	(B)		Team Captain B						

It should be noted that the Assistant Scorer, Scorer and Team Captains sign the Approval Box prior to the second and first referee performing the final review and verification of data

APPROVAL SECTION: POST-MATCH